

# **Couplings and Adapters, ENT** Quick Connect

## Carlon®









Couplings, threaded terminal adapters and snap-in terminal adapters for ENT conduits.





3-Part Specification: Tools and Calculators

#### 01 Coupling 02 Snap-in male adapter 03 Threaded male adapter 04 Threaded male adapter with locknut

## Features:

• All polycarbonate design for superior impact strength

03

- 8 tabs for strong pull out resistance and low insertion force
- Concrete tight design not requiring taping or PVC cement when used with Carlon ENT
- Rotates freely, prevents kinks

## Applications:

• Suitable for damp locations

## Conforms to:

- UL 1653 - File: E86720
- CSA C22.2 No. 227.1

## Materials / Finishes:

• Polycarbonate

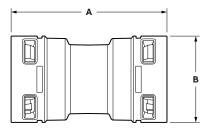
## Table data:

• Product selection and dimension

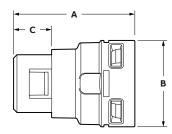
#### **Couplings and Adapter, ENT Quick Connect**

Part no.	Description	Size	Α	В	С	NPT Thread size	Part no. Carlon flat washer
A240D2-10R	Coupling	¹⁄₂" (12.7)	2.30 (58)	1.27 (32)		_	
A240E2	Coupling	<sup>3</sup> ⁄4" (19)	2.30 (58)	1.48 (38)	—	—	
A240E2-10R	Coupling	3⁄4" (19)	2.30 (58)	1.48 (38)	—	—	
A240F2	Coupling	1" (25.4)	2.27 (58)	1.74 (44)		_	
A240F2-10R	Coupling	1" (25.4)	2.27 (58)	1.74 (44)		_	
A243D2	Threaded male terminal adapter	<sup>1</sup> /2" (12.7)	1.79 (45)	1.27 (32)	0.56 (14)	1⁄2-14	
A243D2-10R	Threaded male terminal adapter	<sup>1</sup> /2" (12.7)	1.79 (45)	1.27 (32)	0.56 (14)	1⁄2-14	
A243E2	Threaded male terminal adapter	3⁄4" (19)	1.79 (45)	1.48 (38)	0.56 (14)	3⁄4-14	
A243E2-10R	Threaded male terminal adapter	3⁄4" (19)	1.79 (45)	1.48 (38)	0.56 (14)	3⁄4-14	
A243F2	Threaded male terminal adapter	1" (25.4)	1.91 (49)	1.74 (44)	0.69 (17)	1-11	
A243F2-10R	Threaded male terminal adapter	1" (25.4)	1.91 (49)	1.74 (44)	0.69 (17)	1-11	
A243DC2	Threaded male terminal adapter w/ steel lock nuts	<sup>1</sup> /2" (12.7)	1.79 (45)	1.27 (32)	0.56 (14)	1⁄2-14	
A243EC2	Threaded male terminal adapter w/ steel lock nuts	<sup>3</sup> ⁄4" (19)	1.79 (45)	1.48 (38)	0.56 (14)	3/4-14	
A243FC2	Threaded male terminal adapter w/ steel lock nuts	1" (25.4)	1.91 (49)	1.74 (44)	0.69 (17)	1-11	
A253D2	Snap-in male terminal adapter	<sup>1</sup> /2" (12.7)	1.79 (45)	1.27 (32)	0.56 (14)	_	E943DW
A253D2-10R	Snap-in male terminal adapter	<sup>1</sup> /2" (12.7)	1.79 (45)	1.27 (32)	0.56 (14)	_	E943DW
A253E2	Snap-in male terminal adapter	<sup>3</sup> ⁄4" (19)	1.79 (45)	1.48 (38)	0.56 (14)	_	E943EW
A253E2-10R	Snap-in male terminal adapter	<sup>3</sup> ⁄4" (19)	1.79 (45)	1.48 (38)	0.56 (14)	_	E943EW
A253F2	Snap-in male terminal adapter	1" (25.4)	1.91 (49)	1.74 (44)	0.69 (17)	_	E943FW
A253F2-10R	Snap-in male terminal adapter	1" (25.4)	1.91 (49)	1.74 (44)	0.69 (17)	_	E943FW

Note: When using A253 series snap-in terminal adapters, E943 series Carlon flat washers must be used at the box end for concrete tightness.



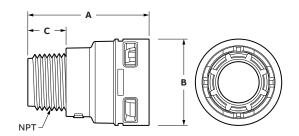
### Coupling



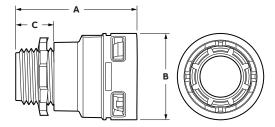
#### Snap-in male adapter

electrification.us.abb.com (US/LATAM) tnb.ca.abb.com (Canada) abb.com

We reserve the right to make technical changes or modify the contents of this document without prior notice. With regard to purchase orders, the agreed particulars shall prevail. ABB does not accept any responsibility whatsoever for potential errors or possible lack of information in this document.



#### Threaded male terminal adapter



#### Threaded male terminal adapter w/ steel lock nuts

We reserve all rights in this document and in the subject matter and illustrations contained therein. Any reproduction – in whole or in part – is forbidden without prior written consent of ABB. © 2024 ABB Installation Products Inc. and/or its related companies. All Rights Reserved.

