

ABB MEASUREMENT & ANALYTICS | DATA SHEET | DS/100GP-EN REV. G

100 GP

Analog pH/ORP sensor



Measurement made easy

The ¾ in analog pH/ORP sensor for use in general purpose applications

Increased efficiency

- ABB's glass formulation provides fast process response without compromising durability and robustness
- Close-coupled temperature measurement ensures high accuracy even with rapid temperature changes

Dependable performance

- Enhanced double junction with ion trap delays poisoning effects ensuring the sensor operates longer in your process
- Large PTFE junction promotes fouling resistance and is easy to clean
- Durable Kynar® body provides high chemical and abrasion resistance

Modular design

 Common ¾ in sensor design paired with intelligent accessories provides mounting flexibility with safety and convenience in mind

Introduction

Making the right sensor selection for your application should be simple and easy. To help you make the right choice, we've divided our new family of pH/ORP sensors into three distinct ranges based on the applications they have been designed for: the 100, 500, and 700 ranges.

The 100 range has entry-level sensors designed for light duty use, while the 500 range offers a robust design for industrial applications. The 700 range is a specialty range for target applications.

Each electrode is clearly named and is also color-coded for ease of identification. This enables you to easily select the best sensor to meet your needs, ensuring optimal plant efficiency, performance, and lifetime—every time.

The 100 GP analog pH/ORP sensor

Part of the next generation of ABB's pH/ORP sensors, the analog 100 GP combines exceptional performance and durability in one efficient, maintenance-free design.

Highly accurate with fast response times, the versatile 100 GP provides complete confidence in a wide range of general process applications that include:

- · drinking water
- · municipal wastewater
- · cooling water
- food & beverage

Performance you can trust

The 100 GP features ABB's enhanced diffusion path double junction design with a polymerized gel electrolyte and chemical inhibitor, both slowing down the ion-diffusion rate and extending the length of the diffusion path. This design ensures that poisoning substances take longer to reach the encapsulated reference while the large, porous, chemically resistant PTFE junction incorporating Viton™ seals protects against sensor fouling.



Figure 1 Sensor features

Improved process efficiency

Varying sample temperature is one of the most common causes of pH measurement error due to its impact on sensor output. The 100 GP is equipped with a close-coupled temperature element capable of rapid response to quickly changing process conditions, ensuring a high level of accuracy and confidence in your measurement.

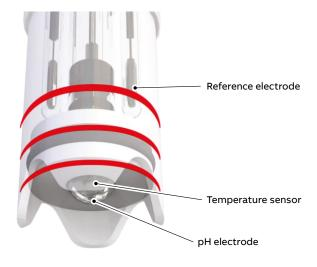


Figure 2 Temperature element location

Robust glassware

Utilizing ABB's experience in glass manufacturing dating back to the 1950s, the proprietary glass formulations used with the 100 GP offer fast response without sacrificing durability. Selectable in several configurations, the robust glassware is made suitable for wide range of general-purpose applications.

Low temperature (LT) glass

For measurement below 15 °C (59 °F), our low temperature blue glass provides ultrafast response in applications such as municipal and industrial wastewater treatment. Available in bullet-style.

High-performance (S) glass

Our high-performance yellow glass provides fast response and accurate measurement over the entire pH range. With an extremely low sodium error, the glass can maintain its accuracy even at very high pH levels. Available in flat or bullet-style.

ORP platinum electrode

Chemically inert, our platinum electrode is design for conventional ORP/Redox measurement with an RTD element providing process temperature information.



Figure 3 High performance (S) glass – flat with flush body



Figure 5 Low temperature (LT) glass with notched body



Figure 4 ORP electrode with notched body

Product adaptability

The 100 GP is available in flush or notched-body design, helping extend sensor operation and maintainability in challenging applications.

Flush-body design

The flush-body design, when paired with a flat-shaped glass electrode, helps promote self-cleaning when installed perpendicular to sample flow. In addition, the minimal protrusion prevents unwanted buildup, especially in fibrous applications.

Notched-body design

The notched-body design provides additional protection for bullet-style glass electrodes, especially from abrasive applications that can damage the glass electrode rendering it unresponsive.

Intelligent accessories

The 100 GP is offered with mounting accessories designed to improve adaptability into your process while providing safe and convenient operation. Available with flowcell, quick-connect bayonet and dip pole assemblies, the 100 GP utilizes modular accessories that are compatible with all ABB's next generation 3/4 in threaded sensor bodies.

Optional autocleaning functionality is available as an added feature, ensuring extended operation with minimal intervention.

Extended storage

We understand most customers maintain stock of pH/ORP sensors in case of unexpected demand. Ensuring peak performance, even after extended storage, is critical in maintaining product availability and keeping your process running.

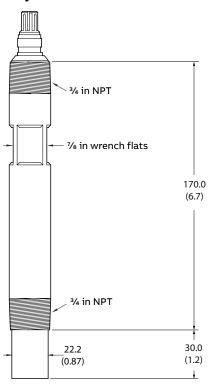
The 100 GP is stored in a specially formulated solution with added antimicrobial agent, keeping the sensor active for up to two years when stored as recommended.



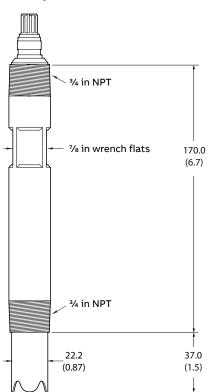
Dimensions

Dimensions in mm (in)

Flush sensor body



Notched sensor body



ASME B1.20.1 % in NPT thread is compatible with ASME B16.11 % in NPT threaded fittings including: couplings, half couplings, bosses, couplets.

Electrical connections

| Wire color | Function |
|------------|----------------------|
| Blue | Glass electrode/ORP |
| Yellow | Guard |
| Black | Reference electrode |
| Red | 2-wire compensation |
| White | 2-wire compensation |
| Gray | 3 rd wire |

Specifications

Measurements

- pH/ORP (platinum)
- Temperature

Measurement range

High performance (S) glass

0 to 14 pH

Low temperature (LT) glass

0 to 10 pH

ORP

-2,000 to 2,000 mV

Temperature range

High performance (S) glass (bullet)

0 to 60 °C (32 to 140 °F)

(typical glass impedance at 25 °C [77 °F] = 250 M Ω)

High performance (S) glass (flat)

5 to 60 °C (41 to 140 °F)

(typical glass impedance at 25 °C [77 °F] = 600 M Ω)

Low temperature (LT) glass

-5 to 50 °C (23 to 122 °F)

(typical glass impedance at 25 °C [77 °F] = 25 M Ω)

ORP platinum electrode

0 to 60 °C (32 to 140 °F)

Temperature sensor

Pt100 (Class B, IEC 60751)

Maximum pressure

6 bar (90 psi)

Recommended minimum sample conductivity

50 μS/cm

Recommended sensor storage

Between 15 and 35 °C (59 and 95 °F)

Isothermal point at 25 °C (77 °F)

pH 7

Cable

VarioPin connector IP rating

IP67/NEMA 6P

VarioPin cable options

1, 3, 5, 10, 15, 30 m (3.3, 9.8, 16.4, 32.8, 49.2, 98.4 ft)

BNC or tagged leads options

1, 3, 5, 10 m (3.3, 9.8, 16.4, 32.8 ft)

Maximum length

Up to 30 m (98.4 ft) VarioPin

Up to 10 m (32.8 ft) BNC or tagged leads

Reference system

Ag/AgCl with KCl gel electrolyte, double junction plus ion trap

Process connections

3/4 in NPT

Wetted materials

Electrode body

PVDF (Kynar)

Reference junction system

Porous PTFE and Viton O-rings

Measure system

pH: Glass

ORP: Platinum

Approvals, certification and safety

CE Mark

Covers EMC+LV directives

(including latest version of EN61010)

Regulation 31

Drinking water approval: Complies to DWI Regulation

31(4)(b)

Additional tests: BS6920 parts 2.2 and 2.4 on all

wetted parts

EMC

Meets requirements of IEC61326 for an industrial

environment

CRN approval

Maximum allowable working pressure (MAWP): 5.58 bar

(81 psi)

Design temperature: -5 to 105 °C (23 to 221 °F)

CRN number: 0F22557

MCERTS

Certificate no: Sira MC220375/00

Ordering information

| 100 GP ¾ in pH/ORP electrode | APS121/ | ХX | XX | Х | XX | X |
|--|---------|----|----|---|----|---|
| Sensor type | | | | | | |
| pH – bullet glass for standard applications: high performance (S) glass | | P2 | | | | |
| pH – flat glass for in-line, fouling applications: high performance (S) glass | | Р3 | | | | |
| pH – low temperature (LT) glass | | P4 | | | | |
| ORP (Redox) – platinum | | R2 | | | | |
| Body style | | | | | | |
| 3/4 in threaded insertion/immersion – no sensor guard (flush) | | | K1 | | | |
| ³ / ₄ in threaded insertion/immersion – notched sensor guard | | | K2 | | | |
| Connection type | | | | | | |
| Tagged leads | | | | Α | | |
| BNC on pH/ORP + temperature compensator connector | | | | Ν | | |
| VarioPin cable connector ¹ | | | | V | | |
| Integral cable length | | | | | | |
| None ² | | | | | 00 | |
| 1 m (3.3 ft) | | | | | 01 | |
| 3 m (9.9 ft) | | | | | 03 | |
| 5 m (16.4 ft) | | | | | 05 | |
| 10 m (32.8 ft) | | | | | 10 | |
| Optional order code | | | | | | |
| Operating instructions | | | | | | |
| English | | | | | | M |

All VarioPin cables are supplied with tagged leads.
 Available only for VarioPin cable connector.

Accessories

| Part number | Description | |
|------------------------------------|--|----|
| 3KXA163000L0002 | 1 in BSP bayonet polycarbonate T-piece | |
| 3KXA163000L0004 | 1 in NPT bayonet polycarbonate T-piece | |
| | | |
| 3KXA163000L0006 | 1 in BSP screw polycarbonate T-piece | |
| 3KXA163000L0008 | 1 in NPT screw polycarbonate T-piece | |
| 3KXA163000L0012 | $\frac{1}{2}$ in NPT polycarbonate flowcell and $\frac{3}{4}$ in adapter | |
| 3KXA163000L0011 | ⅓ in NPT stainless steel flowcell and ¾ in adapter | |
| 3KXA163000L0024 | Protective shroud for ¾ in body | 60 |
| 3KXA163000L0021 3KXA163000L0022 | 1¼ in NB dip pole assembly 2.5 m (8.2 ft) 1 m (3.3 ft) | |
| 3KXA163000L0023 | Dip pole kit (customer-supplied 1¼ in NB tube) | |

| Part number | Description | ' | |
|--|--|--------------|--|
| 3KXA163000L0025 | Automatic cleanir (liquid) | ng system | |
| 3KXA163000L0026 | T-piece cleaning a | dapter | |
| 3KXA163000L0120 | Calibration kit (in calibration beake | | |
| ATS4000760 | Rail mounting kit | (tilt only) | |
| ATS4000785 | Open-tank flange | ed dip mount | |
| 3KXA163000L0051 3KXA163000L0052 3KXA163000L0053 3KXA163000L0054 3KXA163000L0055 3KXA163000L0056 | VarioPin cable ¹ 1 m (3.3 ft) 3 m (9.9 ft) 5 m (16.4 ft) 10 m (32.8 ft) 15 m (49.2 ft) 30 m (98.4 ft) | | |
| 3KXA877420L0067 | BNC/Molex® to tagged leads adapter | | |

For a complete list of spares and accessories, refer to Operating Instruction $\underline{\text{OI}/100/500}$.

¹ All VarioPin cables are supplied with tagged leads

Acknowledgements

- Kynar is a registered trademark of Arkema Inc.
- Molex is a registered trademark of Molex, LLC in the United States of America and may be registered in other countries.
- Viton is a registered trademark of the Chemours Company









ABB Measurement & Analytics

For your local ABB contact, visit: www.abb.com/contacts

For more product information, visit:

abb.com/measurement

We reserve the right to make technical changes or modify the contents of this document without prior notice. With regard to purchase orders, the agreed particulars shall prevail.

ABB does not accept any responsibility whatsoever for potential errors or possible lack of information in this document.

We reserve all rights in this document and in the subject matter and illustrations contained therein. Any reproduction, disclosure to third parties or utilization of its contents – in whole or in parts – is forbidden without prior written consent of ABB.