DIGITAL AND ANALYTICS

ABB's Electromagnetic flowmeter digital twin drives performance

ABB's flow measurement products reflect state-of-the-art developments in flow sensing technology. ABB's new tool, a digital twin, mimics the actual flowmeter in a virtual environment and predicts electromagnetic (EM) flowmeter performance. The digital twin based on multiphysics modeling enables flowmeter design improvement and performance prediction under field conditions.



Subhashish Dasgupta ABB Corporate Research Bangalore, India

subhashish.dasgupta@ in.abb.com



Vinay Kariwala ABB BU Measurement & Analytics Bangalore, India

vinay.kariwala@in.abb.com

During the last decade new technologies and digitization have begun to dramatically impact conventional process industries involving liquids such as water and wastewater transport and treatment. As these exciting applications have become more plausible and available, ABB's dedicated research teams have worked to ensure customers receive the best and most cost-effective tools to improve their competitive edge. Digital twin technology can do just that by enabling the detection of physical issues early on and predicting outcomes accurately. Looking to the future, ABB has seized the opportunity to apply digital twin technology to improve its flowmeter products to meet process challenges, deliver value faster than ever before and fulfill the ever-increasing customer expectations.



Electromagnetic flowmeters

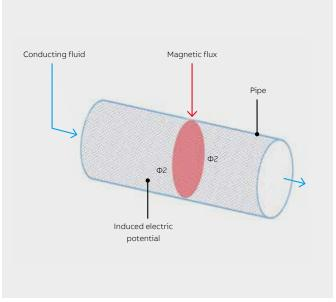
Production processes require reliable and accurate instrumentation to meet high performance standards. For more than 40 years, ABB has been a reliable partner to the global water industry because of their dedication to product development, system solutions and service. ABB's flowmeters are traditional work horses in the production process industry because they are robust, reliable and above all accurate \rightarrow 1a.

Comprising a major share in ABB's flow measurement portfolio, EM flowmeters are especially appealing to customers, who transport or process conductive liquids due to a unique set of advantages: simplicity of installation, negligible impact on pressure drop, and high accuracy. Furthermore, EM flowmeter performance is not susceptible to variations in temperature, pressure or density nor are they influenced by minor fluctuations in flow profiles. Independent of flow direction, with measurement errors contained within \pm 0.2 percent over wide flow ranges, EM flowmeters enable accurate measurement at low flow rates.

Title picture. Water and wastewater treatment facility.







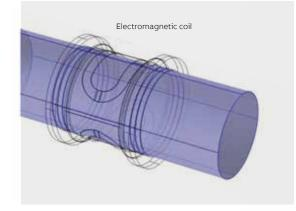
01a

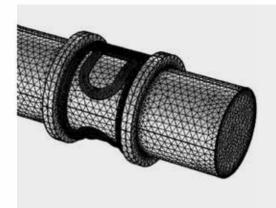
01b

ABB continually explores tools to improve their electromagnetic flowmeter offering with the aim of meeting high performance standards and cost optimization demands. By combining deep knowledge of flowmeter physics with new verifiable modeling techniques, ABB endeavors to add value to existing flowmeters.

For more than 40 years ABB has been a reliable partner to the global water industry due to its dedication to product development, system solutions and service.

EM flowmeters rely on Faraday's law of electromagnetic induction to determine flow velocity. When a magnetic field is imposed within a pipe through which a conductive liquid like water flows, electric potential or electromotive force (EMF) is induced across the pipe cross section \rightarrow 1b. The EMF is proportional to the flow rate or velocity, and by measuring the induced EMF, flow rate can be estimated. The ratio of induced EMF to fluid velocity is sensitivity, which is related to the calibration factor. While it is important to predict sensitivity, it is just as critical to predict the variations in sensitivity that result from changing conditions. Thermal and structural events that can impact flowmeter operation must be evaluated in the interest of product safety and to assess flowmeter performance under harsh conditions.





02|2018

01a ABB's electromagnetic flowmeter is shown.

01b Interaction of magnetic flux with moving conductive fluid induces electric potential (Φ 2) proportional to fluid velocity Φ 1 – Φ 2.

02a Geometry of EM flowmeter built using CAD.

02b Discretized geometry for FEA calculations.

02c Several varieties of flowmeters, differing in component design and, or size were modeled.

Digital twin concept

What if one could develop a predictive model based on knowledge of physical processes that would predict flowmeter performance and minimize the need for testing? The result would be unparalleled productivity and heightened performance. ABB has developed a software model of the EM flowmeter based on a multiphysics finite element analysis (FEA) technique to accomplish this. This software model, or digital twin, is a replica that represents the physical asset in the virtual world, thereby mimicking the physical asset's real behavior. Performance complexities can be understood, problems detected, and designs improved based on the resultant acquired process knowledge. This information can subsequently be used to build and operate the product in the field. Digital twins can simulate almost any condition in the virtual world with confidence that the same behavior would occur in the real world.

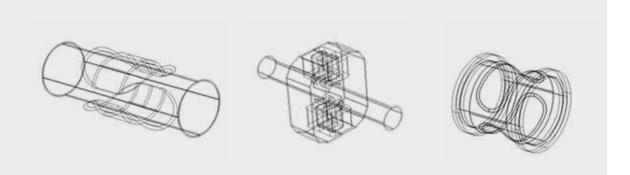
Multiphysics model

FEA modeling involves discretizing the geometry of an object into smaller finite spaces. The computational model is supplied with information such as material properties as well as operating and boundary conditions. The model solves physics-based equations over the finite domains to derive parameters. This method, which yields three dimensional and, if necessary, time varying information, is employed for performance prediction and design improvement of equipment across industries like oil and gas and aviation. The use of FEA modeling, as opposed to conventional testing

ABB has developed a software model of the EM flowmeter based on a multiphysics finite element analysis (FEA) technique to improve productivity and performance.

methods, ensures that complex processes can be easily understood. Laboratory testing methods are limited by their dependence on the number and placement of sensors employed within the equipment, which is cost-intensive and difficult for process industry applications to accomplish. In contrast, the recent advances and decreasing costs of high performance computing allows diverse and complex physics-based equations to be easily and iteratively solved using FEA.

ABB chose a multiphysics model of the EM flowmeter to improve their already outstanding flowmeter product offering.

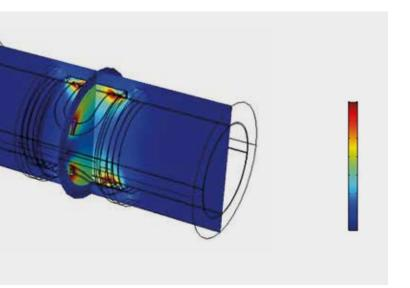


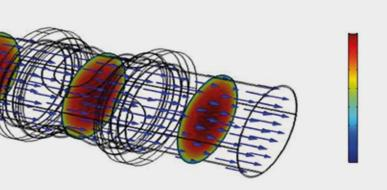
Integration of physical phenomena Initially, the geometry of a flowmeter was constructed using a computer-aided design (CAD) software \rightarrow 2a. The geometry, or the computational

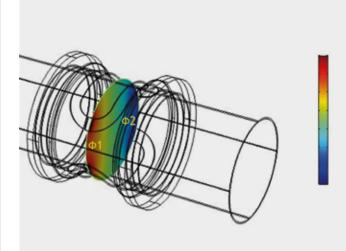
Digital twins can reliably simulate almost any condition in the virtual world with confidence that the same behavior would occur in the real world.

domain, was then discretized into miniscule elements across which equations were solved \rightarrow 2b. Several flowmeter samples of varying design and size were modeled \rightarrow 2c.

The integration of the two primary phenomena, electromagnetism and fluid dynamics, and other diverse physical phenomena within a single model is challenging. Electromagnetism is analyzed by solving Maxwell's equations. These equations initially calculate the magnetic flux density within the computational domain \rightarrow 3a. Fluid dynamics is analyzed by solving equations of mass and momentum conservation for various flow conditions – simulating fluid flow through the pipe \rightarrow 3b. Next, the induced EMF, the result of magnetic flux and fluid velocity interaction, is calculated by integrating the magnetic and flow fields, using the Lorentz equations, derived from Faraday's law of electromagnetic induction \rightarrow 3c. The primary outcome is sensitivity or the ratio of the induced EMF to the fluid velocity. To obtain a comprehensive picture, the model also solves for thermal propagation and structural dynamics parameters. Thermal and hydraulic stresses acting on the pipe wall are calculated \rightarrow 4. Such advanced simulations are essential to predict the effect of challenging harsh conditions on flowmeter health, like the impact of high temperature and, or high pressure liquids passing through the pipe. The ultimate result of these exhaustive calculations is a complete multiphysics model of the flowmeter that can predict performance as well as impending failure under adverse conditions.







03a

02|2018

ELECTROMAGNETIC FLOW METER DIGITAL TWIN 63

03 Qualitative physical phenomena were evaluated; red represents maximal values.

03a Magnetic flux distribution.

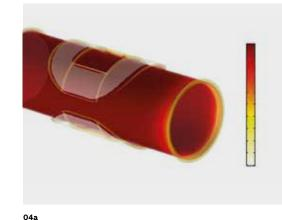
03b Fluid velocity contours.


03c Electric potential.

04 Qualitative thermal and hydraulic stress fields are illustrated; red represents a maximal value.

04a Temperature field.

04b Stress field is shown.



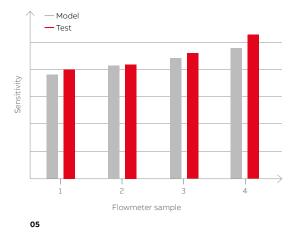


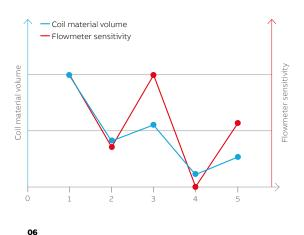
04b

Clearly, modeling has the benefit of minimizing the need for testing efforts, which is cost-intensive and time-consuming. Several ABB flowmeters, of unique design and varying line sizes, were successfully simulated in 2017. A comparison of the sensitivities calculated by the model and obtained during field tests revealed an agreement of 95 percent – establishing the model as a realistic and accurate predictive tool \rightarrow 5. Besides predicting sensitivity, the model could predict linearity of the flowmeter or in other words, constancy of the

ABB could determine the best location for flowmeter installation in a given piping system, thereby enabling the correction of flowmeter readings.

sensitivity with changing flowrates – measurement accuracy. Not only is the digital twin concept an asset during the testing phase, the model has been extensively leveraged to modify the existing design of the flowmeter to improve quality. By incorporating novel component designs and innovative ideas in the model, improvement in flowmeter performance could be evaluated. The modified flowmeter was found to outperform the existing flowmeter product better than the existing flowmeter – setting the stage for future design improvements. The digital twin, applied to flowmeter development efforts, will increase flowmeter sensitivity, improve measurement accuracy and reduce manufacturing costs. Extensive efforts are currently underway to test prototypes of the flowmeter and incorporate the various design modifications and evaluate the feasibility of some of the novel ideas.





Doing less creates more

The primary goal of product development is to minimize material usage while maintaining or maximizing performance level. Accordingly, the digital twin model has been used to optimize the design of flowmeter components with the intent of reducing material costs. Being an important component, the electromagnetic coil was modified to obtain the optimal size and, or shape for the ultimate flowmeter performance. Size variation of a given coil was evaluated in a series of iterations $\rightarrow 6$. In a particular iteration, original sensitivity of the flowmeter could be maintained using significantly less copper coil material. Furthermore, simulations of radically novel coil designs were shown to reduce the amount of material needed to maintain the original performance level. This is of particular value for the development of large flowmeters because coil costs can comprise a substantial portion of the total flowmeter material costs.

Recently, proposed solutions to reduce the overall flowmeter footprint for large flowmeters have been evaluated and verified in the subsequent prototype testing phase.

Replicating field conditions

While development and testing are important phases in product lifecycle, the installation phase has its unique challenges too given that system features like bends and valves can distort flow profiles and impair measurement accuracy. Understanding the systemic effect of piping features on flowmeter performance is therefore crucial. ABB's flowmeter digital twin was expanded to include the customer piping system \rightarrow 7.

The primary goal of product development is to minimize material usage while maintaining or maximizing performance level; the digital twin model was used to optimize the design of flowmeter components to lower material costs.

The effect of flow modification on measurement accuracy was studied to provide insight into the impact of system features such as upstream bends. As a result, ABB could determine the best location to install flowmeters within a given piping system, thereby enabling the correction of flowmeter readings for an installed flowmeter. 05 Several flowmeter varieties were modeled and compared with test data.

06 Iterative modeling performed for optimal coil design.

07 Modeling of EM flowmeter installed in customer piping system to predict field performance under distorted flow conditions. To date, the tool has demonstrated veracity to predict flowmeter performance and enabled engineers to improve the design of flowmeters. The expansion of the model to simulate the manner in which flowmeter operations influence the flow profiles of customer piping systems also

The digital twin technology can be employed to serve as a useful guide for flowmeter installation in the field thereby enabling industries like water management facilities to improve their flow control systems.

opens up new avenues for the improvement of measurement accuracy. The digital twin technology can also be employed to serve as a useful guide for flowmeter installation in the field, which enabled industries like water management facilities to improve their flow control systems in the interest of radically enhancing industrial process performance. Extensive research at ABB concentrates on developing the digital twin model for use in other process industries to provide customers with the most advanced digital means of reaching unparalleled productivity and performance. ABB focuses on maximizing value and producing products with fewer defects, ensuring optimal operation, bringing products quickly to market and improved operation. •

